LID SUPPORTS

SUGATSUNE

LIFT-ASSIST LID STAY with soft close (top opening)

- · Smooth door movement. It is specially designed for use with the OLYMPIA concealed hinge (360-D26-19).
- The lift-assist function allows for light opening of doors.
- The free-stop function enables doors to hold in position (30°-Max.).
- The soft-close function makes doors close gently (0°-30° degrees). · Integrated design combines a concealed hinge
- and lid stay. Closing speed of doors is adjustable.

Components for a single door









Lift-assist Free stop Allows for light opening of Enables doors to hold in position (30°-Max.).

doors

Light opening

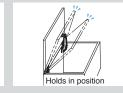
2

16

Soft close Built-in damper makes doors close slowly.

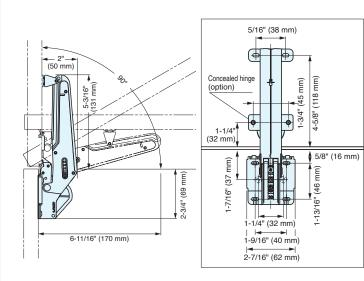
Gently closin

RoHS



THE OLYMPIA HINGE

With 5-level damper function, part of the Aileron soft-opening system.

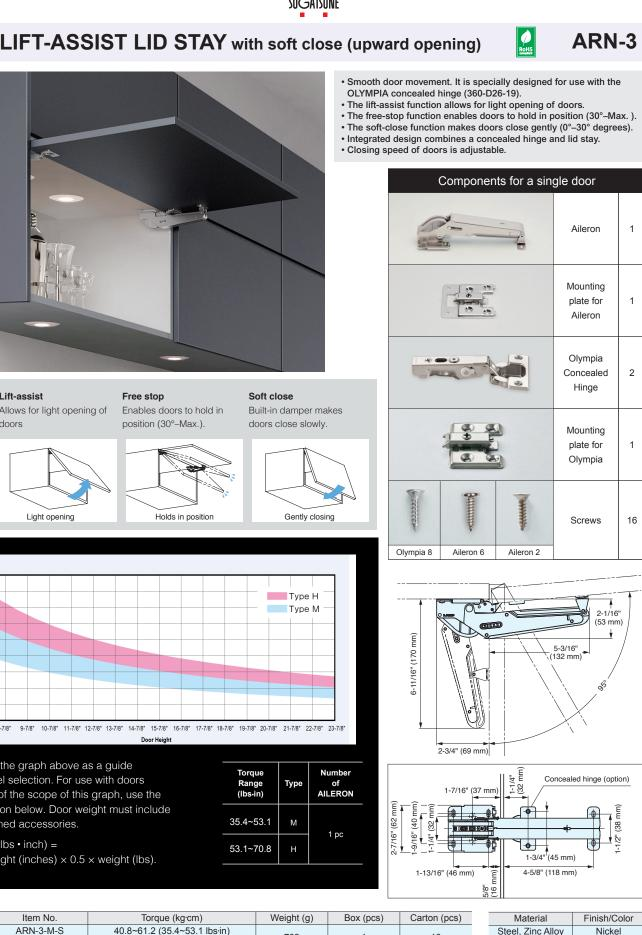




ever built with Lapcon technology. Lapcon

Item No.	Torque (kg·cm)	Weight (g)	Box (pcs)	Carton (pcs)	Material	Finish/Color
ARN-2-M-S	40.8~61.2 (35.4~53.1 lbs·in)	703	1	10	Steel, Zinc Alloy	Nickel
ARN-2-H-S	61.2~81.6 (53.1~70.8 lbs·in)	705			Plastic	Grey

ARN-2



10

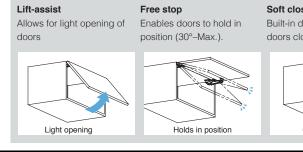
Plastic

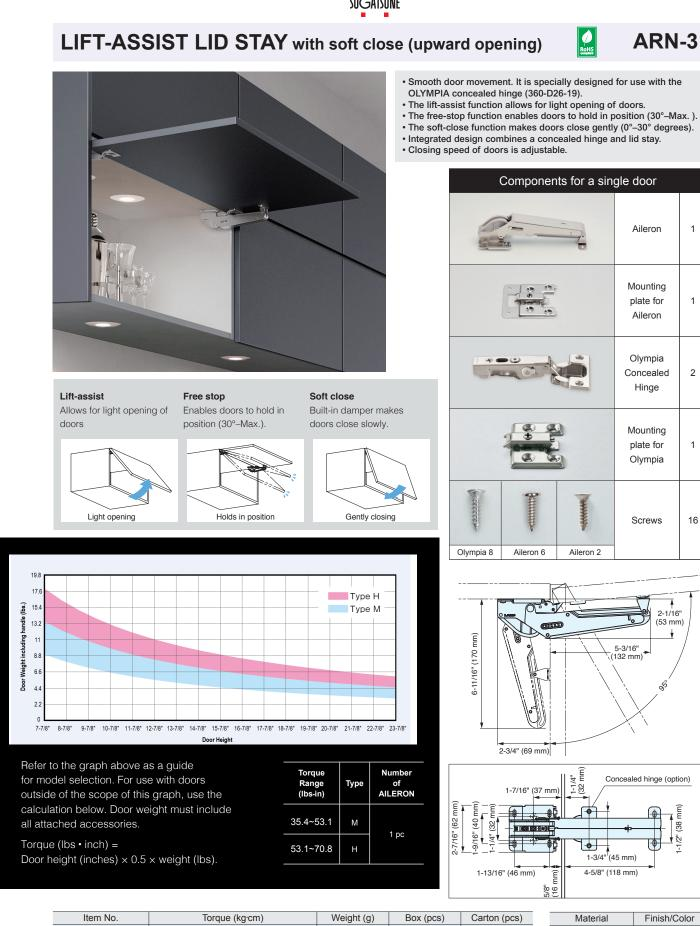
1-800-562-5267

(U.S.A. Only)

Grey

1





Refer to the graph above as a guide for model selection. For use with doors putside of the scope of this graph, use the	Torque Range (Ibs₊in)	Туре
calculation below. Door weight must include all attached accessories.	35.4~53.1	м
Torque (lbs • inch) = Door height (inches) × 0.5 × weight (lbs).	53.1~70.8	н

Item No.	Torque (kg·cm)	Weight (g
ARN-3-M-S	40.8~61.2 (35.4~53.1 lbs·in)	703
ARN-3-H-S	61.2~81.6 (53.1~70.8 lbs·in)	703

www.sugatsune.com

www.sugatsune.com

